Nobel Prize in Chemistry Is Awarded to 3 Scientists for Work 'Snapping Molecules Together'

Carolyn R. Bertozzi, Morten Meldal and K. Barry Sharpless were honored for their advances in "click chemistry," which has played a role in treating and diagnosing illnesses.



Carolyn Bertozzi, Morten Meldal and Barry Sharpless (left to right) developed ways of joining molecules quickly and without unwanted by-products. Credit: James Tensuan/The New York



Click Chemistry: Diverse Chemical Function from a Few Good Reactions

Hartmuth C. Kolb, M. G. Finn, and K. Barry Sharpless*

Dedicated to Professor Daniel S. Kemp

Examination of nature's favorite molecules reveals a striking preference for making carbon-heteroatom bonds over carbon-carbon bonds—surely no surprise given that carbon dioxide is nature's starting material and that most reactions are performed in water. Nucleic acids, proteins, and polysaccharides are condensation polymers of small subunits stitched together by carbon-heteroatom bonds. Even the 35 or so building blocks from which these crucial molecules are made each contain, at most, six contiguous C-C bonds, except for the three aromatic amino acids. Taking our cue from nature's approach, we address here the development of a set of powerful, highly reliable, and selective reactions for the rapid synthesis of useful new compounds and combinatorial libraries through heteroatom links (C-X-C), an approach we call "click chemistry". Click chemistry is at once

defined, enabled, and constrained by a handful of nearly perfect "spring-loaded" reactions. The stringent criteria for a process to earn click chemistry status are described along with examples of the molecular frameworks that are easily made using this spartan, but powerful, synthetic strategy.

Keywords: combinatorial chemistry • drug research • synthesis design • water chemistry

2.1. "Click Chemistry"

Following nature's lead, we endeavor to generate substances by joining small units together with heteroatom links (C-X-C). The goal is to develop an expanding set of powerful, selective, and modular "blocks" that work reliably in both small- and large-scale applications. We have termed the foundation of this approach "click chemistry," and have defined a set of stringent criteria that a process must meet to be useful in this context. The reaction must be modular, wide in scope, give very high yields, generate only inoffensive byproducts that can be removed by nonchromatographic methods, and be stereospecific (but not necessarily enantioselective). The required process characteristics include *simple* reaction conditions (ideally, the process should be insensitive to oxygen and water), readily available starting materials and reagents, the use of no solvent or a solvent that is benign (such as water) or easily removed, and simple product isolation. Purification—if required—must be by nonchromatographic methods, such as crystallization or distillation, and the product must be stable under physiological conditions.



Fluorescence Imaging Hot Paper

International Edition: DOI: 10.1002/anie.201504249 German Edition: DOI: 10.1002/ange.201504249

Systemic Fluorescence Imaging of Zebrafish Glycans with Bioorthogonal Chemistry

Paresh Agarwal, Brendan J. Beahm, Peyton Shieh, and Carolyn R. Bertozzi*

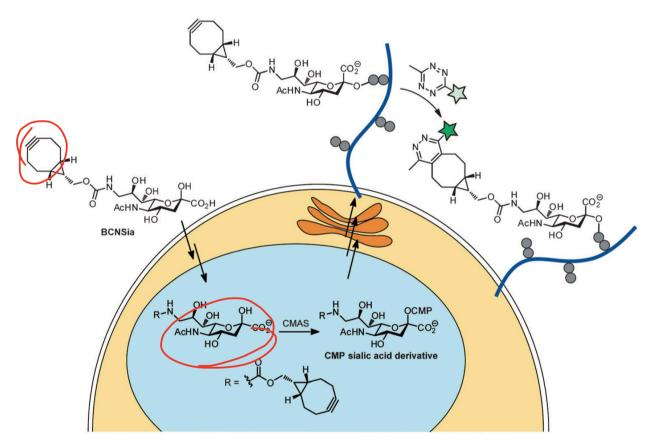
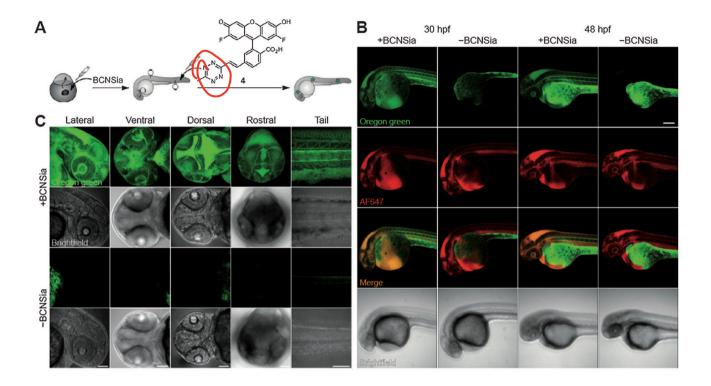


Figure 1. Expected metabolic pathway for the incorporation of BCNSia into cell-surface glycans followed by labeling with a fluorogenic tetrazine probe. CMAS = cytidine monophosphate *N*-acetylneuraminic acid synthetase, CMP = cytidine monophosphate.



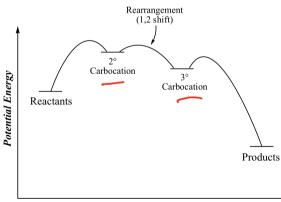
12/11/2010 Dear Dr. Iverson, I have a story you should tell to your class next year when trying to get them to wh. Today I wake up at 9:25. My Genetics final Started at 9:00 and the professor attend has a no-entry policy after @ 30 minutes of the exam. Luckily I sprinted from my apt. over to the room in 3 minutes and got to take my final. Had I not trained for Kun For The Water, I probably would have not made it on time and failed my class. So, thanks a million for inspiring me to run. It's already helped my future !!

P.S. Have you read about the Archae recently discovered that uses Arsenic instead of phosphorus for its DNA backbone? Crazy stuff!

Markovnikov's Rule > For alkene reactions involving a carbocation intermediate the nucleophile (or. :Br:) will make a bond to the nore substituted C atom -> derived from the more stable carbocation

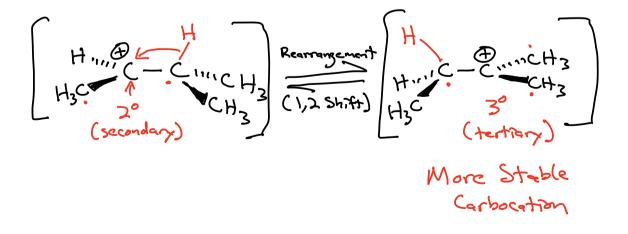


Carbo cation intermediates can sometimes rearrange (Called 1,2 Shift) If a carbocation intermediate of equal or greater stability can be produced by shifting an adjacent H aton (or rarely an alky) group), rearrangement will compete with product formation to give a mixture of products.

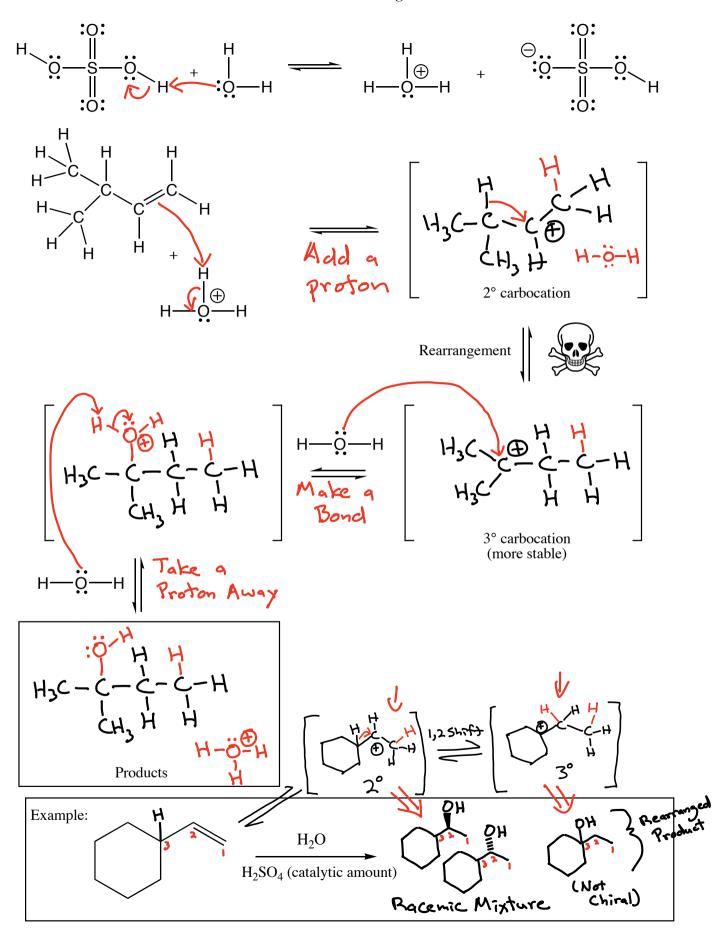



Motive -> A 3° (terting) carbocation is more stable than a 2° (secondary) carbocation

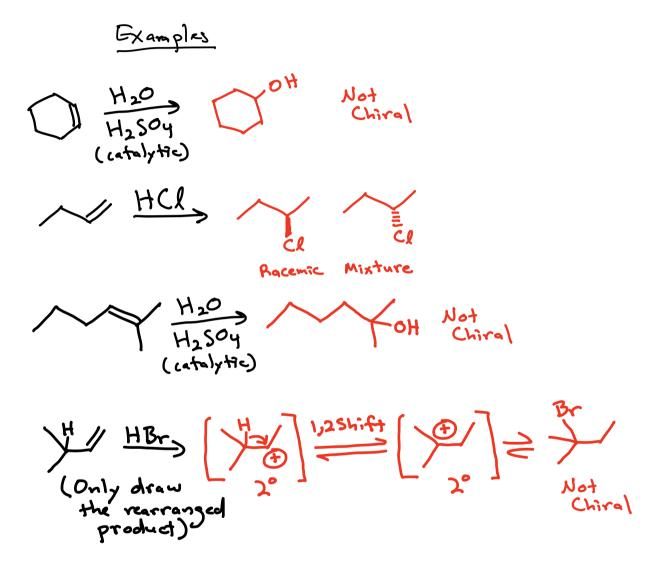
Reaction Coordinate



Cation Rearrangement







New definition of an electrophile -> a relatively weak bond that can break to create a stable anion

